



Earnings Presentation for Q2,2023

Date : Aug 15, 2023

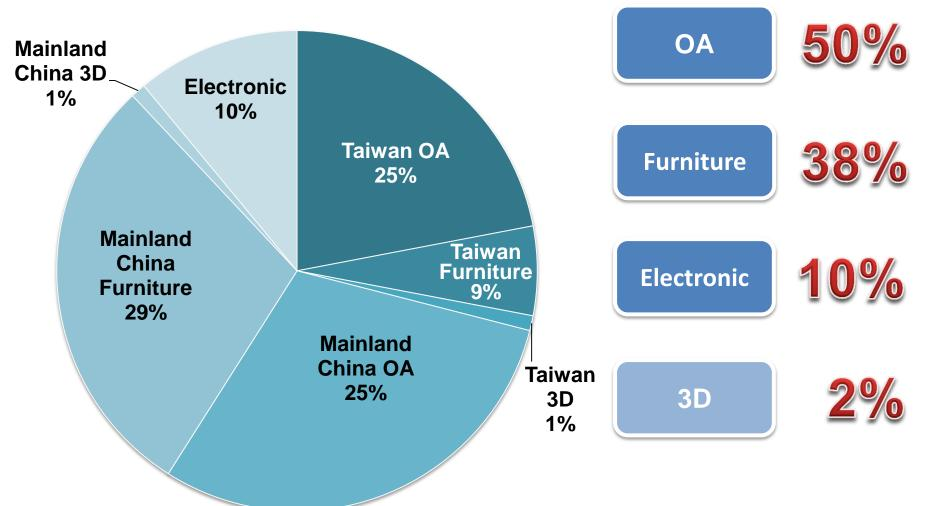


Disclaimer

- This presentation and its accompanied information include operating forecast, financial condition and business projection, etc. which are predictive information gathered from company's internal and external sources.
- The operating result, financial condition and operating forecast actually created by the company in future may differ from these expressed or implied predictive information. The reasons may include, but not limit to market risk, market demand and the ability which the company can deliver high quality products, etc.
- The forecast mentioned in this presentation reflects the current belief of the company as of the date of this presentation issued. The company undertakes no obligation to remind or update the information for the change or adjustment in the future.



2022 13 billions



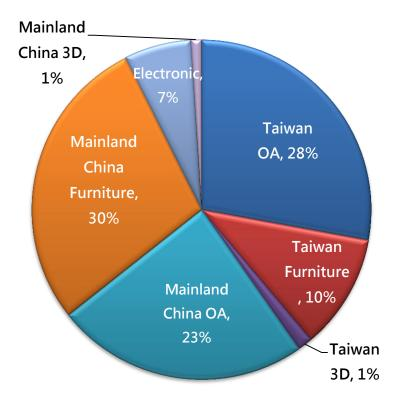
震旦集團 Profit for Q2, 2023

- ✓ Consolidated revenue from steady business running
 - Consolidated revenue of Q2, 2023 reached NT\$ 2.9billions.
- ✓ Net income and EPS remain stable despite of uncertainty of macro economy
 - The net income of Q2 was NT\$ 299 millions, and EPS was NT\$ 1.33.



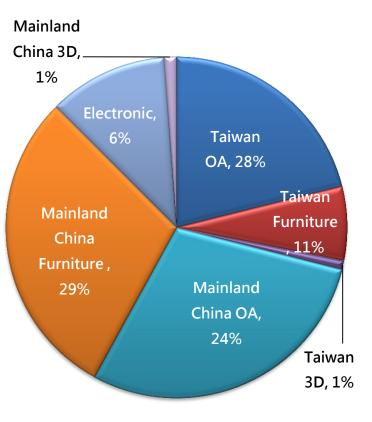
The proportion of revenue





OA	51%
Furniture	40%
Electronic	7%
Other	2%





OA	52%
Furniture	40%
Electronic	6%
Other	2%

震旦集團 Profit for H1, 2023

- ✓ Consolidated revenue from steady business running
 - Consolidated revenue of H1, 2023 reached NT\$ 5.9billions.
- ✓ Net income and EPS remain stable despite of uncertainty of macro economy
 - The net income of H1 was NT\$ 494millions, and EPS was NT\$ 2.20.



The proportion of revenue

